



## Features:

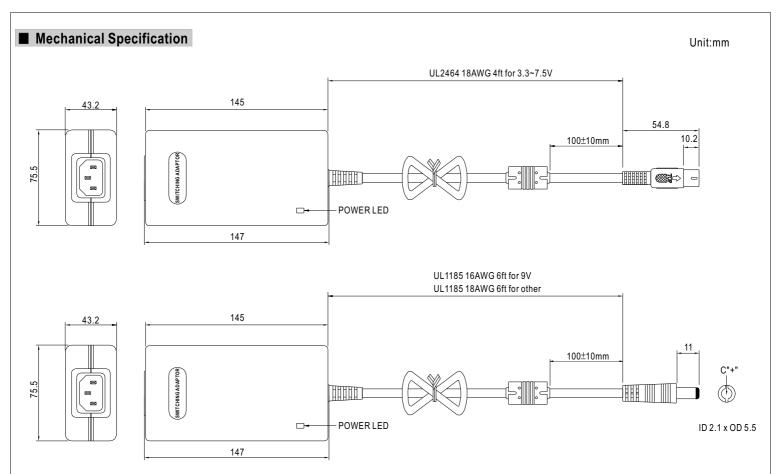
- Universal AC input / Full range
- 3 pole AC inlet IEC320-C14
- Class I power ( with earth pin)
- Full output 3~48V safety approval
- Protections: Short circuit/ Over load/ Over voltage/ Over temp.
- Fully enclosed plastic case
- Fix switching frequency and regulation
- Topology: Top switch circuit
- LED indicator for power on
- Approvals: UL/ CUL/ TUV/ CB/ CE
- 2 years warranty



SPECIFIC												
ORDER NO.								MES50A-5P1J				
OUTPUT	SAFETY MODEL NO.	MES50A-0	MES50A-1	MES50A-1-1		MES50A-3	MES50A-4	MES50A-5	MES50A-6	MES50A-8		
	DC VOLTAGE Note.2		5V	7.5V	9V	12V	15V	18V	24V	48V		
	RATED CURRENT	7.5A	7.5A	5.33A	5.0A	4.16A	3.33A	2.77A	2.08A	1.04A		
	CURRENT RANGE	0 ~ 7.5A	0 ~ 7.5A	0 ~ 5.33A	0 ~ 5.0A	0 ~ 4.16A	0 ~ 3.33A	0 ~ 2.77A	0 ~ 2.08A	0 ~ 1.04A		
	RATED POWER	24.75W	37.5W	40W	45W	50W	50W	50W	50W	50W		
	RIPPLE & NOISE (max.) Note.3	50mVp-p	50mVp-p	75mVp-p	90mVp-p	100mVp-p	100mVp-p	150mVp-p	150mVp-p	200mVp-p		
	VOLTAGE ADJ. RANGE	Fixed										
	VOLTAGE TOLERANCE Note.4	±8.0%	±6.0%	±5.0%	±5.0%	±3.0%	±3.0%	±3.0%	±2.0%	±2.0%		
	LINE REGULATION Note.5	±1.0%	±1.0%	±1.0%	±1.0%	±1.0%	±1.0%	±1.0%	±1.0%	±1.0%		
	LOAD REGULATION Note.6	±8.0%	±6.0%	±5.0%	±5.0%	±3.0%	±3.0%	±3.0%	±2.0%	±2.0%		
	SETUP, RISE, HOLD TIME	300ms, 50ms, 16ms at full load										
INPUT	VOLTAGE RANGE	90 ~ 264VAC 135~370VDC										
	FREQUENCY RANGE	47~63Hz										
	EFFICIENCY (Typ.)	60%	67%	70%	72%	74%	75%	78%	78%	80%		
	AC CURRENT	1.5A / 100VAC										
	INRUSH CURRENT (max.)	90A / 230VAC	90A / 230VAC									
	LEAKAGE CURRENT (max.)	0.5mA / 240VAC										
	OVER LOAD	112 ~ 250% rated output power 150 ~ 350% rated output power										
	OVER LUAD	Protection type: Hiccup mode, recovers automatically after fault condition is removed										
DDATECTION	OVED VOLTAGE	110 ~ 150% rated output voltage										
PROTECTION	OVER VOLTAGE	Protection type : Hiccup mode, recovers automatically after fault condition is removed										
	OVED TEMPERATURE	Tj 135°C typically (IC1) detect on main control IC										
	OVER TEMPERATURE	Protection type: Shut down o/p voltage, recovers automatically after temperature goes down										
ENVIRONMENT	WORKING TEMP.	0 ~ +65°C (Refer to output load derating curve)										
	WORKING HUMIDITY	20% ~ 90% RH non-condensing										
	STORAGE TEMP., HUMIDITY	-20 ~ +85°C, 10 ~ 95% RH										
	TEMP. COEFFICIENT	±0.03% / °C (0~50°C)										
	VIBRATION	10 ~ 500Hz, 2G 10min./1cycle, period for 60min. each along X, Y, Z axes										
SAFETY & EMC (Note. 7)	SAFETY STANDARDS	UL2601-1, IEC60601-1, EN60601-1 Approved										
	WITHSTAND VOLTAGE	I/P-O/P: 5656VDC , I/P-FG: 2828VDC										
	ISOLATION RESISTANCE	I/P-O/P, I/P-FG:100M Ohms / 500VDC										
	EMI CONDUCTION & RADIATION	Compliance to EN55011(CISPR11) class B										
	HARMONIC CURRENT	Compliance to EN61000-3-2,3										
	EMS IMMUNITY	Compliance to EN60601-1-2 (EN61000-4-2,3,4,5,6,8,11) Light industry level, criteria A										
OTHERS	MTBF											
	DIMENSION	147*75.5*43.2mm (L*W*H)										
	PACKING	0.55Kg; 36pcs / 21Kg / CARTON										
CONNECTOR	PLUG	See page 2, Other type available by customer requested										
	CABLE	See page 2, Other type available by customer requested										
NOTE	1.All parameters are specified     2.DC voltage: The output volt     3.Ripple & noise are measure     4.Tolerence: includes set up t     5.Line regulation is measure     6.Load regulation is measure	I at 230VAC input, rated load, 25°C 70% RH. Ambient. age set at point measure by plug terminal & 50% load. ad at 20MHz by using a 12" twisted pair terminated with a 0.1uf & 47uf capacitor. olerance, line regulation, load regulation. from low line to high line at rated load. d from 0% to 100% rated load. ered a component which will be installed into a final equipment. The final equipment must be re-confirmed that it still meets										


7. The power supply is considered a component which will be installed into a final equipment. The final equipment must be re-confirmed that it still meets EMC directives.

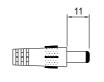




## ■ Plug Assignment

Standard plug: Others P1J (option)



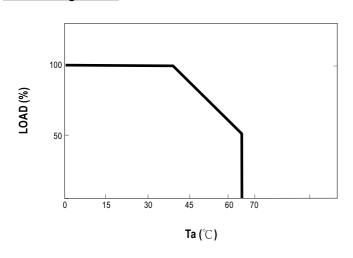


ID 2.1 x OD 5.5

Standard plug: 3.3V,5V,7.5V R1B (option)

	PIN NO	OUTPUT
	1	СОМ
0 <sub>5</sub> 2 4 0 45°	2	СОМ
(03 10)	3	+Vout
	4	COM
	5	+Vout

## **■** Derating Curve



## ■ Static Characteristics

